# Sydney Story FACTORY

### **OUR FIRST QUARTER 2013, BY THE NUMBERS**

January school holidays and Term 1 January 21 – April 12, 2013

January 21 - April 12, 2013		
7 - 7 - 7 - 7 - 7 - 7 - 7 - 7 - 7 - 7 -	THIS TERM	SINCE JULY '12
Number of student enrolments	402	976
Number of student hours taught  That's an average of 3 hours close personal attention per student this term	1,208	3,203
Indigenous students Our goal was 10-20%	97 or 24%	212 or 22%
Students from non-English speaking backgrounds Our goal was 20-30%	108 or 27%	363 or 37%
Volunteer hours tutored	668.50	1,796
Total number of volunteer hours worked (including shop, administration, etc)  Our volunteers put in the equivalent of 36 weeks of full-time work in a 13-week period.	1,369.5	4,353



## Student feedback: 100% positive

The best things were getting to meet new people and writing my story. Basically EVERYTHING!

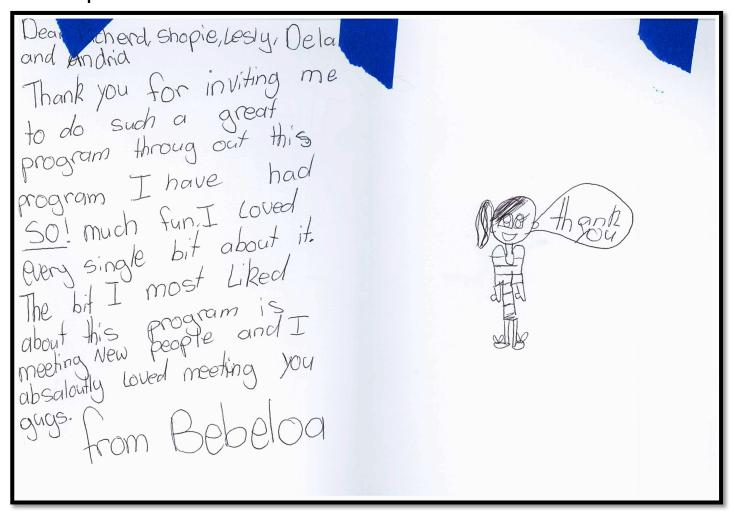
Yes, it has improved my writing, reading and literature skills.

It has helped me to write a really GOOD adventure story. I LOVE THIS COURSE.

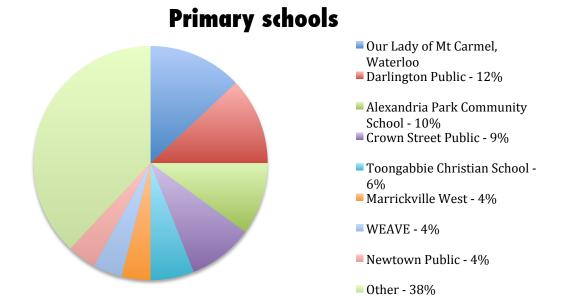
I have never written newspapers before and now I know how! You learn to be a writer.

Yes it was helpful because it helps in school.

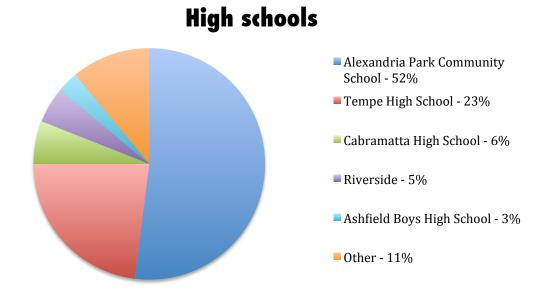
F



#### SCHOOL PARTICIPATION RATES - JULY 2012-APRIL 2013



### STUDENTS FROM 54 PRIMARY SCHOOLS OR COMMUNITY GROUPS HAVE PARTICIPATED.



STUDENTS FROM 17 HIGH SCHOOLS HAVE PARTICIPATED